MaxLite

PROJECT NAME:_

NOTES:____



CAT. #: _____

_ FIXTURE SCHEDULE:

LED T8 LINEAR REPLACEMENT LAMP

Single/Double Ended Power Glass Series UL TYPE-B

Page 1 of 3



PRODUCT DESCRIPTION:

Offering the versatility of single or double ended wiring options in one product SKU, this LED UL Type-B T8 lamp is an easy retrofit into most common linear fluorescent fixtures. In addition to flexible installation features that save installers time and money, the Single-Ended/Double-Ended LED T8 lamp consumes up to 50% less energy than standard fluorescent tubes, providing facilities with long-term operational savings

FEATURES:

• Wattage:

- -10.5W, 4FT, 1600 to 1700 lumens, replaces 32W fluorescent T8
- Universal Voltage: 120V-277V applications
- Color Rendering Index (CRI): ≥80
- · Easy retrofit into most common linear fluorescent fixtures
- Simple ballast bypass, single-ended/ double-ended power
- Single Ended Connection can be used with non-shunted lamp holders. Double Ended Connection can be used with shunted lamp holders.
- Instant on
- Mercury free and virtually no UV or IR light
- Suitable for damp locations
- All glass construction
- Rated Lifetime @ L70: 50,000 Hours
 Suitable for use with the following Emergency Lighting Model# T8B-BBU

Order Table

ORDER CODE	MODEL NUMBER	WATTS	LUMENS	EFFICACY	ССТ	CASE QTY	DLC CLASSIFICATION	DLC PRODUCT ID
109757	L10T8SDE435-CG1	10.5W	1600	152	3500K	25 pcs	Standard	S-MXRB1C
109758	L10T8SDE440-CG1	10.5W	1700	162	4000K	25 pcs	Standard	S-0MVYX9
109756	L10T8SDE450-CG1	10.5W	1700	162	5000K	25 pcs	Standard	S-NQJL1H

Ordering Information

FAMILY	WATTAGE	LAMP TYPE	OPERATION	LENGTH	COLOR TEMPERATURE	LENS
L = LED Linear	10 = 10.5W	T8 = T8 tube	SDE = Single-Ended/ Double-Ended	4 = 4ft	35 = 3500K	-CG1 = PET Coated Glass



5-year standard warranty (further details available at www.maxlite.com/warranties)

MaxLite




LED T8 LINEAR REPLACEMENT LAMP

Single/Double Ended Power Glass Series UL TYPE-B

Specifications	L10T8SDE4xx-CG1
Input Power	10.5W
Lumens Delivered	1600-1700 lm
Efficacy	152-162 lm/W
Distribution	180°
CRI	≥ 80
Color Temperature (K)	3500K, 4000K, 5000K
L70 Lumen Maintenance	50,000 hrs
Dimmability	Dimmable: To be used only with specified dimmer
Power Factor	≥ 0.9
Input Voltage	120-277V AC, 50/60Hz
Base Type	G13
Lens	PET Coated Glass
Operating Temperature	-4°F to 104°F (-20°C to 40°C)
Case Quantity	25pcs
Certifications	UL listed, UL classified, ETL Sanitation, FCC
Qualifications	DLC Listed
Environment	Suitable for enclosed luminaires and damp locations
Warranty	5 years

Dimensions



FCC Statement

NOTE: This equipment has been tested and found to comply with the limits for a class B digital device, pursuant to Part 15 of the FCC Rules. These limits are designed to provide reasonable pro-tection against harmful interference in a residential installation. This equipment generates, uses, and can radiate radio frequency energy and, if not installed and used in accordance with the in-structions, may cause harmful interference to radio communications. However, there is no guar-antee that interference will not occur in a particular installation.

If this equipment does cause harmful interference to radio or television reception which can be determined by turning the equipment off and on, the user is encouraged to try to correct the in-terference by one or more of the following measures:

- Reorient or relocate the receiving antenna.
- Increase the separation between the equipment and receiver.
- Connect the equipment to an outlet on a circuit different from that to which the receiver is connected.
- Consult the dealer or an experienced radio/TV technician for help

Phone: 1-800-555-5629	Fax: 973-244-7333			
© 2023 Specifications subject to change without notice.				

Web: www.maxlite.com

MaxLite

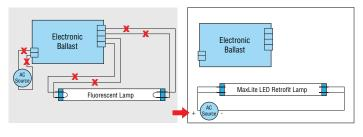


LED T8 LINEAR REPLACEMENT LAMP

Single/Double Ended Power Glass Series UL TYPE-B

Relamping Example:

Double Ended Connection






Figure 1. - Double-Ended connection

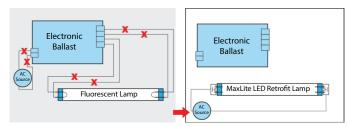


Figure 2. - Retrofit with One Lamp

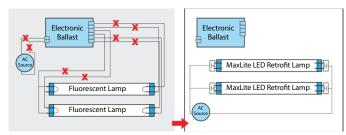


Figure 3. - Retrofit with Two Lamps

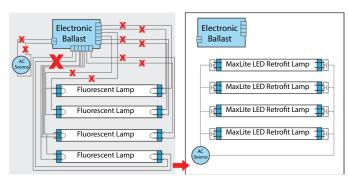


Figure 4. - Retrofit with Three/Four Lamps

Single Ended Connection

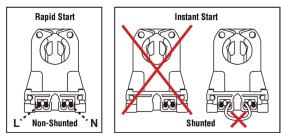


Figure 1. - Non-shunted & Shunted Lamp Holder



Figure 2. - Single sided connection

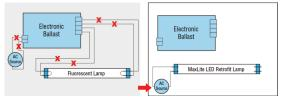


Figure 3. - Retrofit with One Lamp

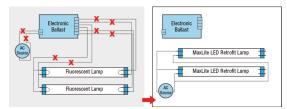


Figure 4. - Retrofit with Two Lamps

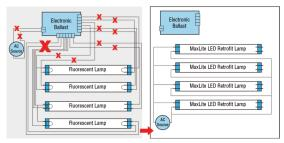
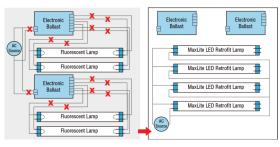


Figure 5. - Retrofit with Three/Four Lamps



PLM# 752

Figure 6. - Retrofit with Three/Four Lamps & Two Ballasts